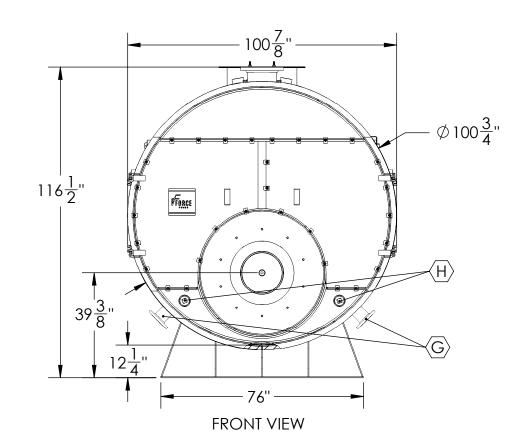
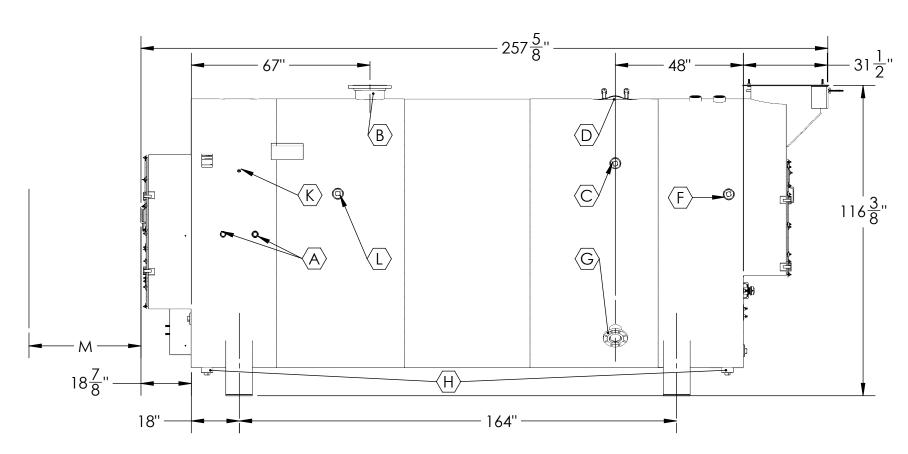
	4	1		3			
	BOILER DATA		VENT FLANGE	VENT FLANGE DIMENSIONS			
	OPERATING VOLUME (USG)	2560	OD	32-1/4			
		2000	ID	26			
	OPERATING WEIGHT (LBS)	49400	B.C.D.	29			
			NO. OF HOLES	10			
	HEAT IMPUT (MBH)	18380	HOLE DIAMETER	3/4			
	OUTPUT (HP)	450		-, -	1		
D							



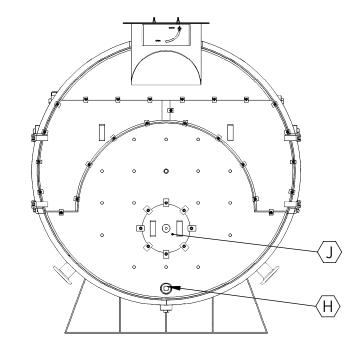
С

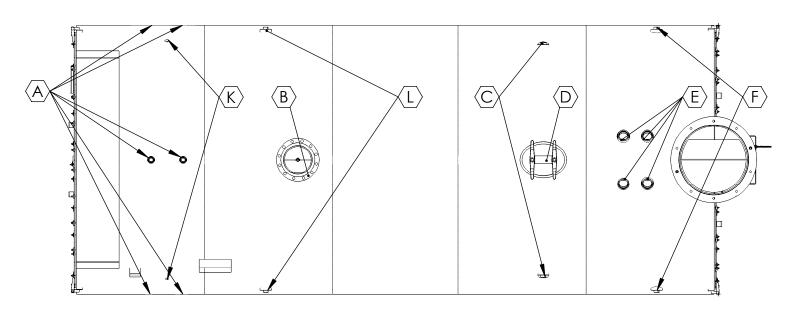
В

Α



SIDE VIEW





TOP VIEW

REAR VIEW

1. ADEQUATE BOIL OUT PROCEDURES MUST BE IMPLEMENTED BEFORE BOILER PLACED IN SERVICE (SEE OPERATION MANUAL). 2. PROPER WATER TREATMENT PROGRAM IS CRITICAL TO THE OPERATION OF THIS BOILER.

3. WARRANTIES, EXPRESSED OR IMPLIED, WILL BE RENDERED NULL AND VOID IF PROPER WATER TREATMENT PROGRAM IS NOT IMPLEMENTED AND MAINTAINED. CONSULT LOCAL WATER TREATMENT SPECIALISTS FOR DESIGN AND SUPPLY OF **REQUIRED WATER TREATMENT SYSTEM.** 4. ALL DIMENSIONS FOR REFERENCE ONLY.

PROPRIETARY THE INFORMAT DRAWING IS TH FORCE POWER IN PART OR AS THE WRITTEN P FORCE POWER

4

3

	CONNECTI	ON SCHEDU	JLE			
		CONNECTION				
TAG	DESCRIPTION	SIZE (INCH)	ТҮРЕ	RATTING		
A *	CONTROLS	1-1/4	HALF COUPLING	3000#		
В	STEAM OUTLETS	10	SORF FLANGE	150#		
C *	SURFACE BLOWDOWN	3	FULL COUPLING	3000#		
D	MANHOLE	12X16	ELLIPTICAL			
E	SAFETY RELIEF VALVE	3	FULL COUPLING	3000#		
F *	REVERSING CHAMBER WASHOUT	3	FULL COUPLING	3000#		
G*	CONDENSATE INLET	4	SORF FLANGE	150#		
Н	WASHOUTS	3	FULL COUPLING	3000#		
J	REAR DOOR	16				
K*	LOW FIRE HOLD	1/2	FULL COUPLING	3000#		
L*	FURNACE INSPECTION	3	FULL COUPLING	3000#		
Μ	TUBE PULL	209				



С

В

F		1		1	1		
			UNLESS OTHERWISE SPECIFIED:		NAME	DATE	30 Commerce Park Drive
-			DIMENSIONS ARE IN INCHES TOLERANCES:	DRAWN	SR	10/30/201	Т И Г U К U E Изкајусна, КТ, 12307, 33К 5 РИКСК РН. (518) 377-2349, FAX (518) 344-7495
-			ANGULAR: ± 0.25° TWO PLACE DECIMAL ± .010" THREE PLACE DECIMAL ± .005"	CHECKED			
				ENG APPR.			TCS-450LS (3p)
			SURFACE FINISH	MFG APPR.			Boiler ASSY
ATION CONTAINED IN THIS			INTERPRET GEOMETRIC TOLERANCING PER: ANSI Y14.5	Q.A.			
THE SOLE PROPERTY OF R. ANY REPRODUCTION			MATERIAL SEE NOTE 1	COMMENTS:			SIZE DWG. NO. REV
AS A WHOLE WITHOUT	NEXT ASSY	USED ON	FINISH SEE NOTE 3			C	C 54502_SM
R IS PROHIBITED.	APPLICATION DO		do not scale drawing				SCALE: 1:48 WEIGHT: 31795.39 SHEET 1 OF 1 🖉 🛓
	2						1