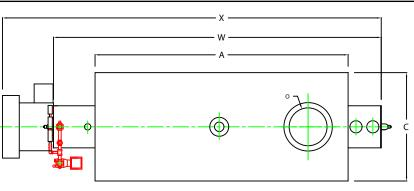
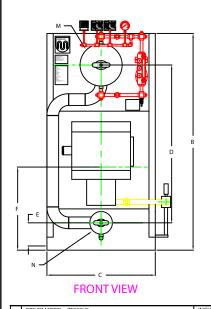
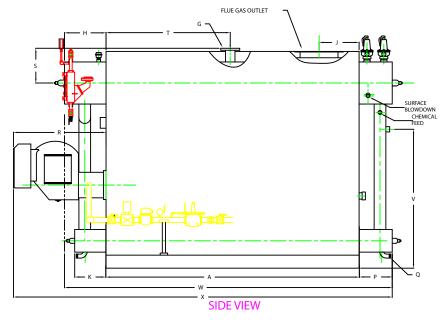
ZF0800HS

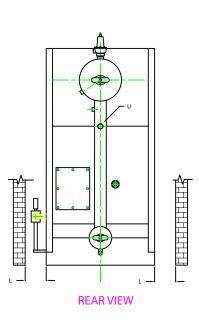


CHIMNEY FLANGE DIMS: O.D. = 23" I.D. = 18-1/4" B.C.D = 20-1/2" NO. OF HOLES = 8 HOLE DIAMETER = 0.53"

PLAN







ш	BOILER MODEL - ZF800HS	INCHES	METRIC
Α	LENGTH OF BASE	120 5/8	3064
A1	LENGTH OF SUPPORT FROM BASE	-	
В	HEIGHT	102 13/16	2611
C	WIDTH OF BASE	51 1/2	1308
Δ	CTR. LOWER DRUM TO CTR. UPPER DRUM	75	1905
Е	CENTER OF LOWER DRUM TO BOTTOM	12 13/16	325
F	CENTER OF BURNER OPENING TO BOTTOM	38 5/16	973
G	OUTLET FLANGE CLASS 300	4	102
I	DRUM CLEARANCE FROM TOP, FRONT	20 7/8	530
J	CENTER OF FLUE GAS OUTLET TO REAR	19	483
K	DRUM CLEARANCE FROM BASE, FRONT	15 1/2	394
L	TUBE REMOVAL CLEARANCE FROM BASE	34	864
Μ	UPPER DRUM, OD, NPS	20	508
Ν	LOWER DRUM, OD, NPS	10 3/4	273
0	FLUE GAS OUTLET, I.D.	18	457
Р	DRUM CLEARANCE FROM BASE, REAR	16 3/8	392
Q	BLOWDOWN, NPT	1 1/2	38
R	BURNER DIMENSION	44	1118
S	CENTER OF TOP DRUM TO TOP OF OUTLET	16 1/2	419
Т	CENTER OF OUTLET TO ENCLOSURE FRONT	59 3/16	1503
Э	INLET, 3000 PSI ASA HALF COUPLING	1 1/2	38
٧	FEEDWATER INLET FROM BASE	65 13/16	1672
W	OVERALL BOILER LENGTH	157 7/8	4010
Χ	OVERALL BOILER LENGTH W/ BURNER	181	4597

NOTE: DIMENSIONS SUBJECT TO CHANGE WITHOUT NOTICE CONSULT FACTORY FOR CERTIFIED DIMENSIONS.

UNILUX ADVANCED MFG., LLC. 30 COMMERCE PARK DRIVE NISKAYUNA, NY 12309 Ph: (518) 344-7490 Fax: (518) 344-7495						
THIS DRAWING EMBODIES A COMPLENTIAL PROPRIETARY DESIGN. ALL RIGHTS FOR REPRODUCTION, MANUFACTURING OR PATENTS ARE RESERVED BY UNDUR BOILER CORP.						
PROJECT:	-					
LOCATION:	=					
Model Sizes	ZF 800HS					
BURNER	-					
ELECTRIC	-					
SUPPLY PSI	-					
Drawn By:	RIZ RACAZA	Date:	05AUG09			
Checked By	DAVID RAMSON	Date:	05AUG09			
Drawing No.	QB00000	Scale	NTS			
File No.:	JB00000	REV.:	0			

NOTE: "X" DIMENSION MAY VARY BASED ON BURNER