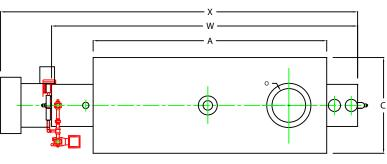
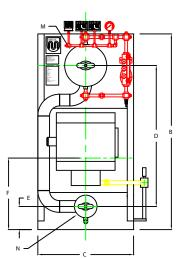
ZF0600HS



CHIMNEY FLANGE DIMS: O.D. = 21" I.D. = 16-1/4" B.C.D = 18-1/2" NO. OF HOLES = 8 HOLE DIAMETER = 0.53"

PLAN

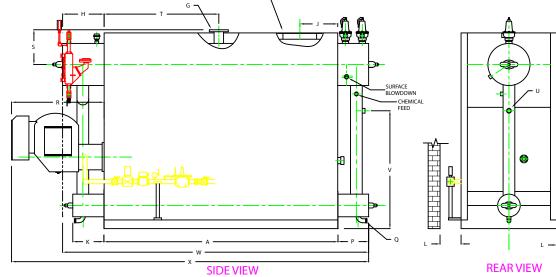
FLUE GAS OUTLET



FRONT VIEW

_			
	BOILER MODEL - ZF600HS	INCHES	METRIC
А	LENGTH OF BASE	111 1/4	2826
A1	LENGTH OF SUPPORT FROM BASE		-
В	HEIGHT	92 13/16	2357
С	WIDTH OF BASE	45 1/2	1156
D	CTR. LOWER DRUM TO CTR. UPPER DRUM	67	1702
Е	CENTER OF LOWER DRUM TO BOTTOM	10 13/16	275
F	CENTER OF BURNER OPENING TO BOTTOM	33	838
G	OUTLET FLANGE CLASS 300	4	102
н	DRUM CLEARANCE FROM TOP, FRONT	20 7/8	530
J	CENTER OF FLUE GAS OUTLET TO REAR	18	457
К	DRUM CLEARANCE FROM BASE, FRONT	15 1/2	394
L	TUBE REMOVAL CLEARANCE FROM BASE	28	711
М	UPPER DRUM, OD, NPS	20	508
Ν	LOWER DRUM, OD, NPS	10 3/4	273
0	FLUE GAS OUTLET, I.D.	16	406
Ρ	DRUM CLEARANCE FROM BASE, REAR	15 5/16	389
Q	BLOWDOWN, NPT	1 1/2	38
R	BURNER DIMENSION	44	1118
S	CENTER OF TOP DRUM TO TOP OF OUTLET	16 1/2	419
Т	CENTER OF OUTLET TO ENCLOSURE FRONT	54 5/8	1387
U	INLET, 3000 PSI ASA HALF COUPLING	1 1/4	32
٧	FEEDWATER INLET FROM BASE	55 9/16	1411
W	OVERALL BOILER LENGTH	147 7/16	3745
Х	OVERALL BOILER LENGTH W/ BURNER	170 9/16	4332

NOTE: "X" DIMENSION MAY VARY BASED ON BURNER



NOTE: DIMENSIONS SUBJECT TO CHANGE WITHOUT NOTICE CONSULT FACTORY FOR CERTIFIED DIMENSIONS.

	UX ADVANCED MFG., LL MMERCE PARK DRIVE YUNA, NY 12309 18) 344-7490 Fax: (518) 344-74					
THES DRIVING EMBEDDES A CONFEDENTIAL PROPRETARY DESIGN, ALL RIGHTS FOR REPRODUCTION, MANUFACTURING OR PATIENTS ARE RESERVED BY UNLUK BOLLER CORP.						
PROJECT:	-					
LOCATION:	-					
Model Sizes	ZF 600HS					
BURNER						
ELECTRIC	-					
SUPPLY PSI	-					
Drawn By :	RIZ RACAZA	Date :	05AUG09			
Checked By	DAVID RAMSON	Date :	05AUG09			
Drawing No.	QB00000	Scale	NTS			
File No. :	JB00000	REV.:	0			