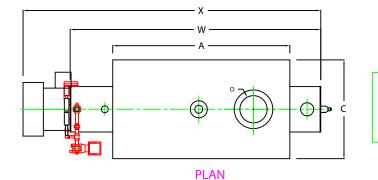
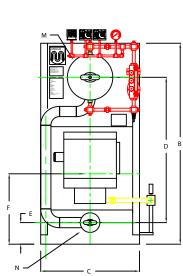
ZF0350HS



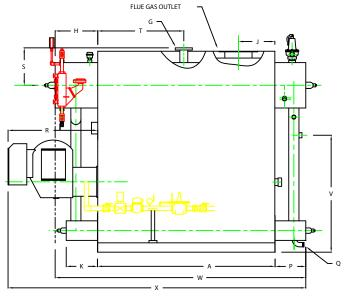
CHIMNEY FLANGE DIMS: O.D. = 17" I.D. = 12-1/4" B.C.D = 14-1/2" NO. OF HOLES = 8 HOLE DIAMETER = 0.53"



FRONT VIEW

	BOILER MODEL - ZF350HS	INCHES	METRIC
Α	LENGTH OF BASE	78 1/4	1988
A1	LENGTH OF SUPPORT FROM BASE	-	-
В	HEIGHT	88 9/16	2249
С	WIDTH OF BASE	43 1/2	1105
D	CTR. LOWER DRUM TO CTR. UPPER DRUM	64	1625
Е	CENTER OF LOWER DRUM TO BOTTOM	9 9/16	243
F	CENTER OF BURNER OPENING TO BOTTOM	29 3/8	746
G	OUTLET FLANGE CLASS 300	3	76
н	DRUM CLEARANCE FROM TOP, FRONT	19 7/8	505
J	CENTER OF FLUE GAS OUTLET TO REAR	16	406
К	DRUM CLEARANCE FROM BASE, FRONT	14 1/4	362
L	TUBE REMOVAL CLEARANCE FROM BASE	26	660
Μ	UPPER DRUM, OD, NPS	20	508
Ν	LOWER DRUM, OD, NPS	8 5/8	219
0	FLUE GAS OUTLET, I.D.	12	305
Ρ	DRUM CLEARANCE FROM BASE, REAR	14	356
Q	BLOWDOWN, NPT	1 1/2	38
R	BURNER DIMENSION	39 1/2	1003
S	CENTER OF TOP DRUM TO TOP OF OUTLET	16 1/2	419
Т	CENTER OF OUTLET TO ENCLOSURE FRONT	38 1/16	967
U	INLET, 3000 PSI ASA HALF COUPLING	1 1/4	32
V	FEEDWATER INLET FROM BASE	51 9/16	1310
W	OVERALL BOILER LENGTH	112 1/8	2848
Х	OVERALL BOILER LENGTH W/ BURNER	131 3/4	3346

NOTE: "X" DIMENSION MAY VARY BASED ON BURNER



SIDE VIEW

NOTE: DIMENSIONS SUBJECT TO CHANGE WITHOUT NOTICE CONSULT FACTORY FOR CERTIFIED DIMENSIONS.

 UNILUX ADVANCED MFG., LLC

 30 COMMERCE PARK DRIVE

 30 Starture

 10 Starture

REAR VIEW