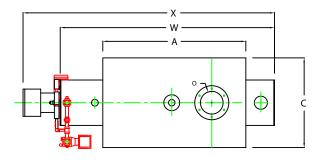
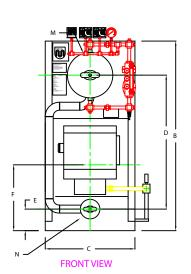
## **ZF0200HS**

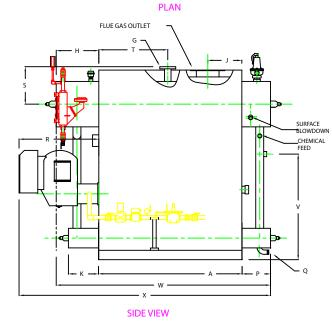


CHIMNEY FLANGE DIMS: 0.D. = 15" I.D. = 10-1/4" B.C.D = 12-1/2" NO. OF HOLES = 6 HOLE DIAMETER = 0.53"



	BOILER MODEL - ZF200HS	INCHES	METRIC
Α	LENGTH OF BASE	63 1/4	1607
A1	LENGTH OF SUPPORT FROM BASE	-	-
В	HEIGHT	83 9/16	2122
С	WIDTH OF BASE	39 1/2	1003
D	CTR. LOWER DRUM TO CTR. UPPER DRUM	59	1499
Е	CENTER OF LOWER DRUM TO BOTTOM	9 9/16	243
F	CENTER OF BURNER OPENING TO BOTTOM	27 7/8	708
G	OUTLET FLANGE CLASS 300	2 1/2	64
Н	DRUM CLEARANCE FROM TOP, FRONT	19 7/8	505
J	CENTER OF FLUE GAS OUTLET TO REAR	15	381
K	DRUM CLEARANCE FROM BASE, FRONT	13 3/4	349
L	TUBE REMOVAL CLEARANCE FROM BASE	22	559
М	UPPER DRUM, OD, NPS	20	508
N	LOWER DRUM, OD, NPS	8 5/8	219
0	FLUE GAS OUTLET, I.D.	10	254
Р	DRUM CLEARANCE FROM BASE, REAR	13	330
Q	BLOWDOWN, NPT	1 1/2	38
R	BURNER DIMENSION	35 1/8	892
S	CENTER OF TOP DRUM TO TOP OF OUTLET	16 1/2	419
Т	CENTER OF OUTLET TO ENCLOSURE FRONT	30 1/2	775
U	INLET, 3000 PSI ASA HALF COUPLING	1	25
٧	FEEDWATER INLET FROM BASE	46 9/16	1183
W	OVERALL BOILER LENGTH	96 1/8	2442
Х	OVERALL BOILER LENGTH W/ BURNER	111 3/8	2829

NOTE: "X" DIMENSION MAY VARY BASED ON BURNER



REARVIEW

NOTE: DIMENSIONS SUBJECT TO CHANGE WITHOUT NOTICE CONSULT FACTORY FOR CERTIFIED DIMENSIONS.

UNILUX ADVANCED MFG., LLC. 30 COMMERCE PARK DRIVE NISKAYUNA, NY 12309 Ph: (518) 344-7490 Fax: (518) 344-7495					
THIS DRAWING EMBODIES A CONFIDENTIAL PROPRIETARY DESIGN. ALL RIGHTS FOR REPRODUCTION, MANUFACTURING OR PATENTS ARE RESERVED BY UNLILLY BOILER CORP.					
PROJECT:	-				
LOCATION:	-				
Model Sizes	ZF 200HS				
BURNER	-				
ELECTRIC	-				
SUPPLY PSI	-				
Drawn By:	RIZ RACAZA	Date:	05AUG0		
Checked By	DAVID RAMSON	Date:	05AUG0		
Drawing No.	QB00000	Scale	NTS		
File No.:	JB00000	REV.:	0		