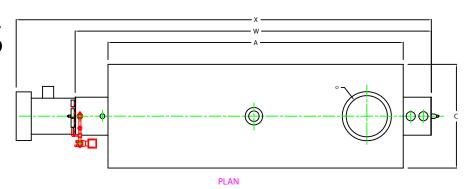
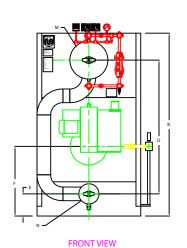
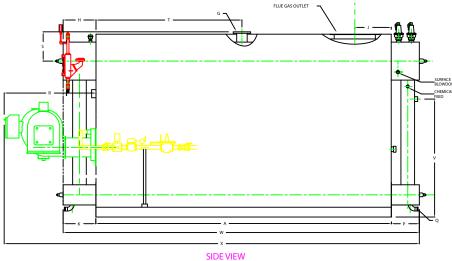
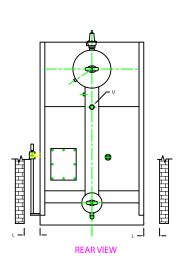
ZF1800HS









CHIMNEY FLANGE DIMS: O.D. = 31" I.D. = 26-1/4" B.C.D = 28-1/2" NO. OF HOLES = 12 HOLE DIAMETER = 0.53"

В	HEIGHT	115 5/16	2929
C	WIDTH OF BASE	65 1/2	1664
D	CTR. LOWER DRUM TO CTR. UPPER DRUM	84 1/2	2146
E	CENTER OF LOWER DRUM TO BOTTOM	13 13/16	351
F	CENTER OF BURNER OPENING TO BOTTOM	42 5/8	1083
G	OUTLET FLANGE CLASS 300	6	152
Н	DRUM CLEARANCE FROM TOP, FRONT	22 1/8	562
J	CENTER OF FLUE GAS OUTLET TO REAR	23	584
K	DRUM CLEARANCE FROM BASE, FRONT	21 3/8	543
L	TUBE REMOVAL CLEARANCE FROM BASE	48	1219
М	UPPER DRUM, OD, NPS	24	610
N	LOWER DRUM, OD, NPS	12 3/4	324
0	FLUE GAS OUTLET, I.D.	26	660
Р	DRUM CLEARANCE FROM BASE, REAR	18 3/8	467
Q	BLOWDOWN, NPT	2	51
R	BURNER DIMENSION	58	1473
S	CENTER OF TOP DRUM TO TOP OF OUTLET	18 1/2	470
T	CENTER OF OUTLET TO ENCLOSURE FRONT	92 5/16	2345
U	INLET, 3000 PSI ASA HALF COUPLING	2	51
٧	FEEDWATER INLET FROM BASE	74 5/16	1888
W	OVERALL BOILER LENGTH	227 1/4	5772
Х	OVERALL BOILER LENGTH W/ BURNER	263 1/8	6379

NOTE: "X" DIMENSION MAY VARY BASED ON BURNER

NISK	LUX ADVANCED MFG., LL DMMERCE PARK DRIVE AYUNA, NY 12309 [18] 344-7490 Fax: (518) 344-74			
THES DRIVING SMEDDESS A PRINCIPAL CURRING OR PATENT	CONFIDENTIAL PROPRZETNICY DESIGN, ALL RESPITS FO TS ARE RESERVED BY UNDLICK BOOLIES CORP.	я кілковисті	ON,	
PROJECT:	-			
LOCATION:				
Model Sizes	ZF 1800HS			
BURNER	-			
ELECTRIC				
SUPPLY PSI				
Drawn By:	RIZ RACAZA	Date:	05AUG09	
Checked By	DAVID RAMSON	Date:	05AUG09	
Drawing No.	Q8000000	Scale	NTS	
File No.:	JB000000	REV.:	0	