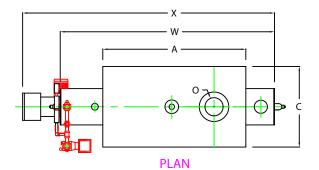
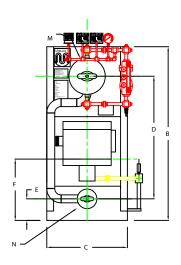
## **ZF0150HS**



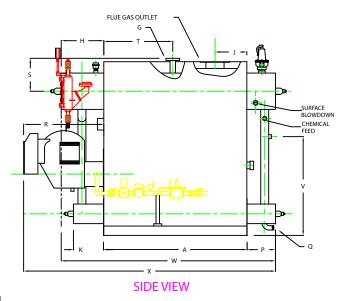
CHIMNEY FLANGE DIMS: 0.D. = 13" I.D. = 8-1/4" B.C.D = 10-1/2" NO. OF HOLES = 6 HOLE DIAMETER = 0.53"

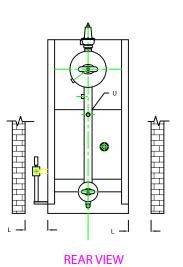


## **FRONT VIEW**

	BOILER MODEL - ZF150HS	INCHES	METRIC
Α	LENGTH OF BASE	63 1/4	1607
A1	LENGTH OF SUPPORT FROM BASE	-	
В	HEIGHT	76 9/16	1945
С	WIDTH OF BASE	35 1/2	902
D	CTR. LOWER DRUM TO CTR. UPPER DRUM	54	1372
Е	CENTER OF LOWER DRUM TO BOTTOM	9 9/16	243
F	CENTER OF BURNER OPENING TO BOTTOM	25 7/8	657
G	OUTLET FLANGE CLASS 300	2	51
Н	DRUM CLEARANCE FROM TOP, FRONT	19 5/8	498
J	CENTER OF FLUE GAS OUTLET TO REAR	14	356
K	DRUM CLEARANCE FROM BASE, FRONT	13 3/4	349
L	TUBE REMOVAL CLEARANCE FROM BASE	18	457
М	UPPER DRUM, OD, NPS	16	406
Ν	LOWER DRUM, OD, NPS	8 5/8	219
0	FLUE GAS OUTLET, I.D.	8	203
Р	DRUM CLEARANCE FROM BASE, REAR	13	330
Q	BLOWDOWN, NPT	1 1/2	38
R	BURNER DIMENSION	35 1/8	892
S	CENTER OF TOP DRUM TO TOP OF OUTLET	14 1/2	368
Т	CENTER OF OUTLET TO ENCLOSURE FRONT	30 1/2	775
U	INLET, 3000 PSI ASA HALF COUPLING	1	25
٧	FEEDWATER INLET FROM BASE	43 9/16	1106
W	OVERALL BOILER LENGTH	95 7/8	2435
Х	OVERALL BOILER LENGTH W/ BURNER	111 3/8	2829

NOTE: "X" DIMENSION MAY VARY BASED ON BURNER





NOTE: DIMENSIONS SUBJECT TO CHANGE WITHOUT NOTICE CONSULT FACTORY FOR CERTIFIED DIMENSIONS.

NISK	LUX ADVANCED MI OMMERCE PARK DRIVE AYUNA, NY 12309 518) 344-7490 Fax: (518	.,		
THIS DRAWING EMBODIES MANUFACTURING OR PATE	ILL RIGHTS FOR REPRODUCTION	CTION,		
PROJECT:	-			
LOCATION:	-			
Model Sizes	ZF 150HS			
BURNER	-			
ELECTRIC	-			
SUPPLY PSI	-			
Drawn By:	RIZ RACAZA	Date:	05AUG09	
Checked By	DAVID RAMSON	Date:	05AUG09	
Drawing No.	QB00000	Scale	NTS	
File No.:	JB00000	REV.:	0	